

SAP SERVICES PROFESSIONAL SERVICES IT-INFRASTRUCTURE BUSINESS INTELLIGENCE (BI) ARTIFICIAL INTELLIGENCE (AI) INTERNET OF THINGS (IOT)

ARR Services PVT. LTD. Former Name(ARR Energy Pvt Ltd.) 905A GD-ITL Tower Netaji Subhash Place New Delhi-34

www.arrservices.in

Branch Offices:

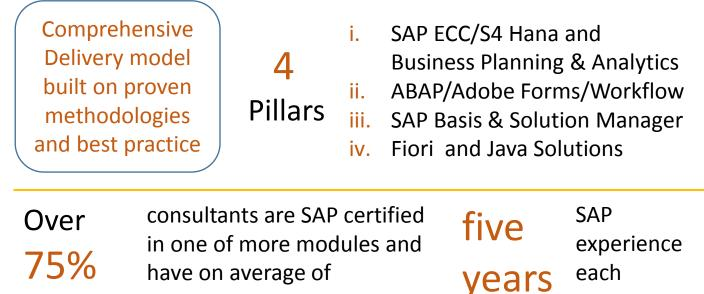
B.R.S Nagar, Back side police station G.T.Road, Sahnewal – Ludhiana UGF3, 1st floor moti manzil complex NH-2 Mathura - 281001

ARR Services- A Snapshot





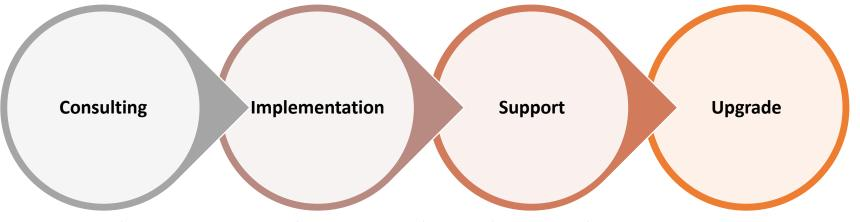
Ability to transform organization's vision into reality with SAP business process specialists.



Fully equipped Offshore Delivery Center (ODC) for all SAP Solutions

Our SAP Services





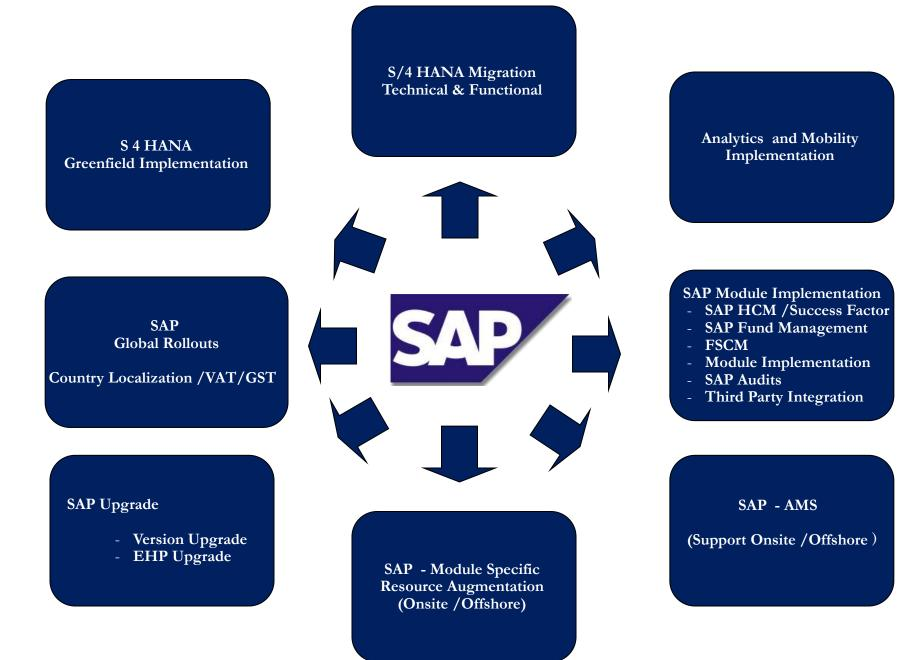
- Business Process driven consulting
- Effective harmonization and standardization of SAP solutions
- Analysis and optimization of existing business processes executed in SAP systems
- Business Process Optimization and Re-Design

- Complete Program and Project Management Services
- Road Mapping & Proof of Concepts
- Template Driven Deployments
- Architecture, Sizing and Installations
- Custom Development Services

- Alignment with Best Practices
- Periodic performance reporting and alignment with business goals
- Employ accelerator tools such as complete system health check
- Follow through with ongoing quality improvements

- SAP Business suite upgrade
- Systems consolidation & optimization
- EHP upgrade services
- Performance tuning

ARR SAP Portfolio

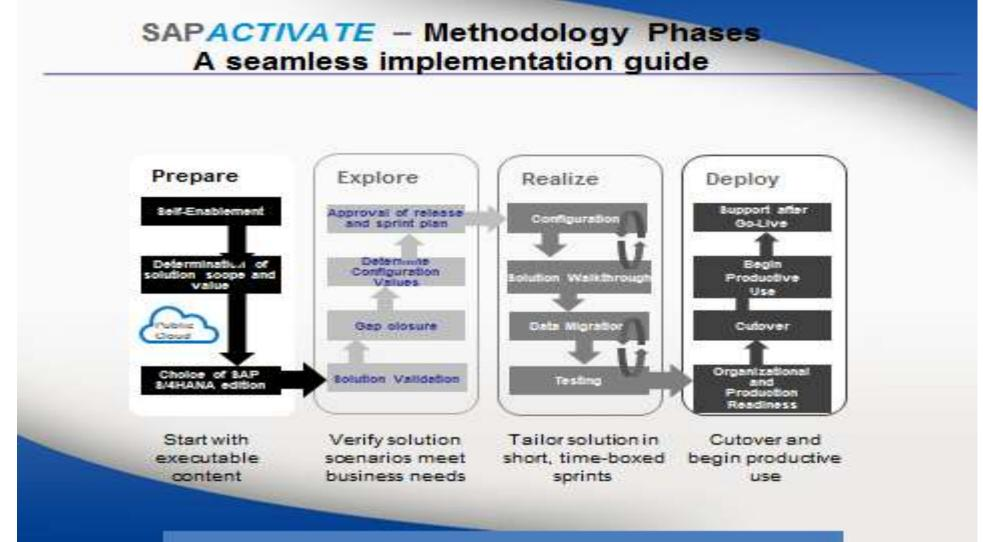


SAP S4 HANA Benefits





Activate Methology





Planning & Analytics- Our Capabilities





- Business Planning
- Financial Reporting & Analysis
- Forecasting & Modeling

Large pool of SAP
BI/BO/BPC Product
suite experts

Demos & Templatized solutions ready

Strong offshore delivery facility

SAP ABAP/Adobe Forms/Workflow Activities



• Simple & Complex Adobe Forms

- Reports (Classical, Interactive, ALV)
- Transactions / Module Pool
- Interfaces
- RFC / BAPI
- BADIs and Enhancements

SAP Workflow Activities

SAP ABAP

- SAP Business Workflow provides a number of tools for defining and analyzing workflows as well as for monitoring operation.
- There are several Workflow Wizards to support you in the definition of workflows, with which you can create specific parts of a workflow.

SAP BASIS Practice- Snapshot



Client Management Models

- L1, L2,L3 based Annual Support
- Incident based Reactive Support
- Weekly/Monthly Consultation
- T& M Model Onsite Support
- Exhaustive Training Manual
- Extended Support

Supporting Existing Landscape

- Transport Management
- System Recovery
- Performance Tuning
- Database Administration
- Security Management
- System Configuration

Upgrade & Migration

- EHP Version Upgrade
- Database Migration
- Hardware Migration

Fully equipped Offshore Delivery Center (ODC) for all SAP solutions

Team Competency



Functionality/SAP-Module Expert		Experience Area										
		Consulting	Blueprinting	Implementation	Application Maintenance	Audit	Training	Interfacing				
Functional Resource	SAP-FI	•	•	•	•	•	●	•				
	SAP-CO	•	•	•	•	•	•					
	BPC	•	•	•	•		•					
	Treasury	•	•	•	•		•					
	SD	•	•	•	•	•	•	•				
	SAP-MM	•	•	•	•		•					
	НСМ	•	•	•	•	•	٠	•				
	BI/BW/BO	•	•	•	•		•					
	Logistics	•	•	•	•	•	•	•				
Technical Resource	ABAP Core & Advanced	•	•	•	•		•	•				
	SOLMAN	•	•	•	•		•					
	Workflow	•	•	•	•		•	•				
	BASIS	•	•	•	•							
	Java	•	•	•	•			•				
	Fiori & UX	•	•	•	•			•				



Few of Our SAP Clients



















Other Business Associates

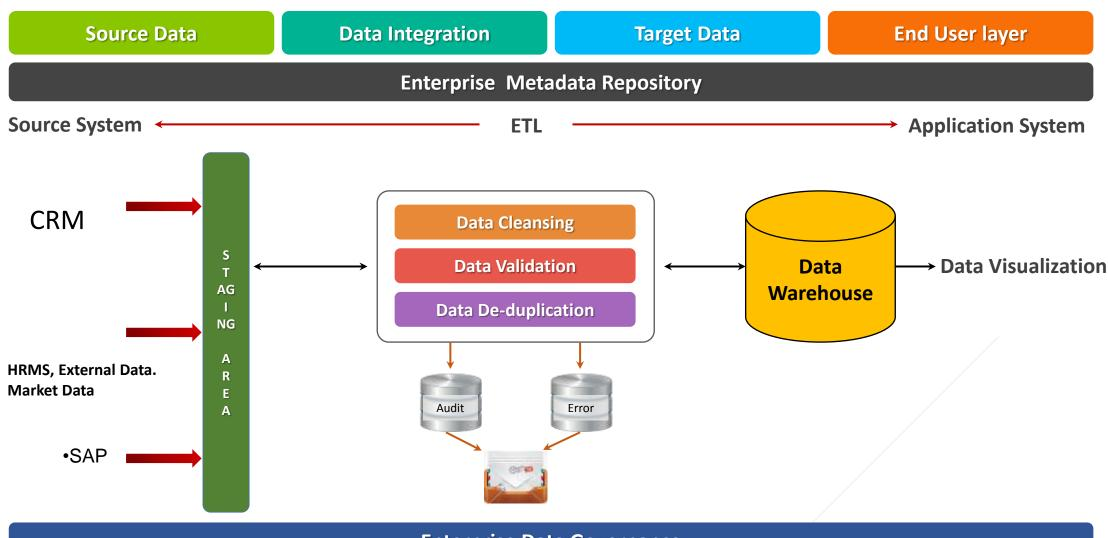
IT Infrastructure With



BIGDATA ANALYSTICS WITH



Proposed Architecture



Enterprise Data Governance



Overall Dashboard



Inventory Dashboard



ARR

Brand wise Sales Dashboard



State wise Sales Dashboard



Profitability Dashboard



☆ 🖸 🕐

× C nSights-MyDesk 2 new messages

× 🐌 Cube Report-nSightsHPC × 🔊 Cube Report-nSightsHPC × 🍺 InventoryDashboard

×

← → C [] 192.168.12.25/HPCnSights/Frm_Cube.aspx?RemoveSessionRptId=000041

Name State Cluster Sno															
amount		RefYear \triangle V RefMonth \triangle V STORE NO \triangle V													
		□ 2016-2017													
Account Head \bigtriangledown AccountDescription \bigtriangleup		□ May													
		HO	RS001	RS003	RS004	RS006	RS008	RS009	RS010	RS011	RS013	RS014	RS016	RS017	RS018
TOTAL REVENUE	Other Income	0.00	-2,726.27	-522.44	-992.73	-200.10	-995.30	-81.23	0.00	954.13	-595.10	-361.51	-488.44	0.00	-247
	Sales	-1,637,809.72	1,788,252.80	781,859.99	598,181.52	510,270.07	510,069.58	500,069.65	0.00	879,491.04	488,094.03	508,226.65	928,825.68	0.00	300,500
TOTAL REVENUE Total		-1,637,809.72	1,785,526.53	781,337.55	597,188.78	510,069.98	509,074.27	499,988.43	0.00	880,445.17	487,498.93	507,865.14	928,337.25	0.00	300,253
□ SELLING EXP - VARIABLE	Advertisement	0.00	-43,122.42	-6,625.19	-7,929.50	-7,321.68	-5,797.14	-4,681.66	0.00	-7,336.10	-6,430.33	-5,140.13	-7,873.09	0.00	-2,825
	Clearing & Forwarding	0.00	52,715.67	4,622.45	3,100.85	-16,058.45	108.29	-9,295.13	0.00	-18,882.78	-8,871.83	8,102.43	10,699.53	0.00	-11,707
	Freight Outward	0.00	-12,829.32	-5,429.64	-4,685.04	-4,415.04	-3,917.91	-3,910.93	0.00	-8,527.61	-4,198.82	-3,848.61	-6,565.28	0.00	-2,575
	Sales Promotion	0.00	-36,579.01	-562.07	-1,442.15	-11,026.53	-664.87	-1,250.26	0.00	0.00	-397.53	-478.33	-16,011.41	0.00	-6,400
SELLING EXP - VARIABLE Total		0.00	-39,815.08	-7,994.45	-10,955.85	-38,821.70	-10,271.63	-19,137.98	0.00	-34,746.49	-19,898.51	-1,364.65	-19,750.24	0.00	-23,508
□ INTEREST	Interest	0.00	-186.86	-29.85	-46.91	-28.12	-47.03	-33.33	0.00	0.00	-28.12	-33.83	-35.82	0.00	-23
COST OF GOOD SOLD	Cost of good sold	1,637,809.72	-727,452.14	-306,478.91	-242,204.36	-263,729.43	-215,627.41	-204,058.42	0.00	-366,117.91	-198,147.92	-215,044.23	-375,645.03	0.02	-126,952
□ ADMINISTRATION SELLING & OTHER EXPENSES	Communication expenses	0.00	-10,517.86	-1,739.47	-2,762.60	-3,320.73	-2,681.37	-3,377.34	0.00	0.00	-1,566.73	-4,088.19	-2,065.87	0.00	-2,804
	Depreciation	0.00	-135,491.46	-1,303.03	-3,941.47	-6,263.80	-758.29	-7,028.77	-6,150.02	-11,198.23	-5,280.48	-2,695.48	-10,833.19	0.00	-2,920
	Legal & Professional	0.00	-165.95	-26.51	-41.66	-24.97	-41.77	-29.60	0.00	0.00	-24.97	-30.05	-31.81	0.00	-20
	Other Expenses	0.00	-223,746.33	-30,471.89	-32,945.23	-30,147.99	-36,431.69	-26,981.67	0.00	-3,992.84	-24,915.79	-41,638.01	-36,581.42	0.00	-20,799
	Rent	0.00	-514,911.99	-82,259.36	-129,262.10	-77,490.16	-129,582.95	-91,848.42	0.00	0.00	-77,490.16	-93,227.14	-98,710.70	0.00	-63,858
	Repairs & Maintenance	0.00	-20,062.63	-12,435.16	-23,719.37	-3,633.55	-4,980.83	-3,591.45	0.00	-1,015.52	-4,643.18	-4,643.27	-4,140.11	0.00	-4,003
	Salary	0.00	-493,727.40	-125,908.23	-137,721.64	-95,387.49	-137,678.35	-94,540.71	0.00	-35,351.00	-83,224.02	-117,755.04	-132,511.71	0.00	-78,925
	Travelling & Conveyance	0.00	-43,593.51	-7,452.97	-11,347.19	-7,054.42	-11,555.10	-8,251.64	0.00	-350.00	-7,014.42	-8,186.39	-8,822.33	0.00	-5,599
ADMINISTRATION SELLING & OTHER EXPENSES Total		0.00	-1,442,217.13	-261,596.63	-341,741.26	-223,323.10	-323,710.34	-235,649.60	-6,150.02	-51,907.59	-204,159.75	-272,263.58	-293,697.14	0.00	-178,932
Grand Total		0.00	-424,144.67	205,237.70	2,240.41	-15,832.38	-40,582.15	41,109.10	-6,150.02	427,673.18	65,264.63	19,158.85	239,209.01	0.02	-29,164

Some of Our nSights Clients





Thank You